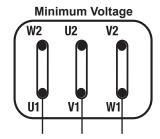
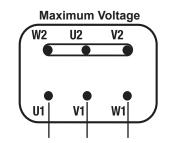
Wiring Diagrams

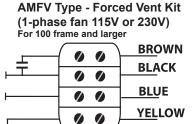


See page 17 for Single Phase Connection Diagrams

6-LEAD MOTOR CONNECTION △/Y

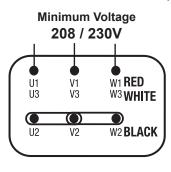


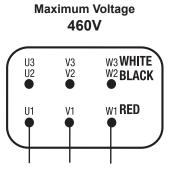




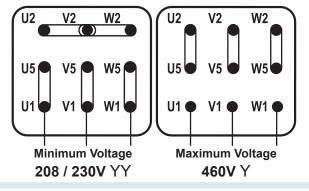
9-LEAD MOTOR CONNECTION YY/Y

6 Post Block (80 - 112 frame)

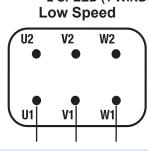


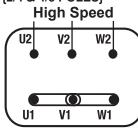


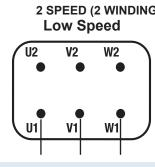
9 Post Block (132 - 160 frame)

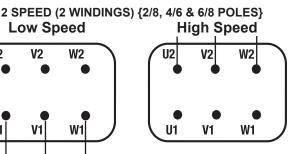


2 SPEED (1 WINDING) {2/4 & 4/8 POLES}

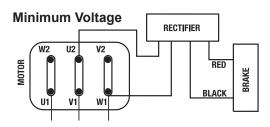




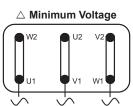


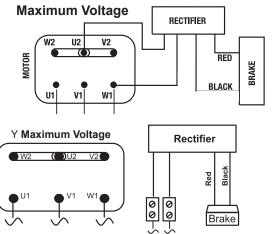


MS Type - Compact Brake Motor D.C. Brake Coil



MS brake coils may also be wired separately by removing the leads from the motor block and connecting to an alternate/separate power source. Alternate voltage coils are available. Always check to ensure incoming voltage matches the coil voltage.





58 Year 2019